Needs Wants


My Needs My Wants

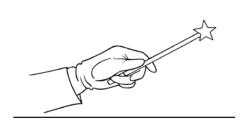
Instructions: Have students find the needs and wants in the book and write them in the top two boxes. Then, have them write or draw their own needs and wants in the bottom boxes.


nk nt nd ng












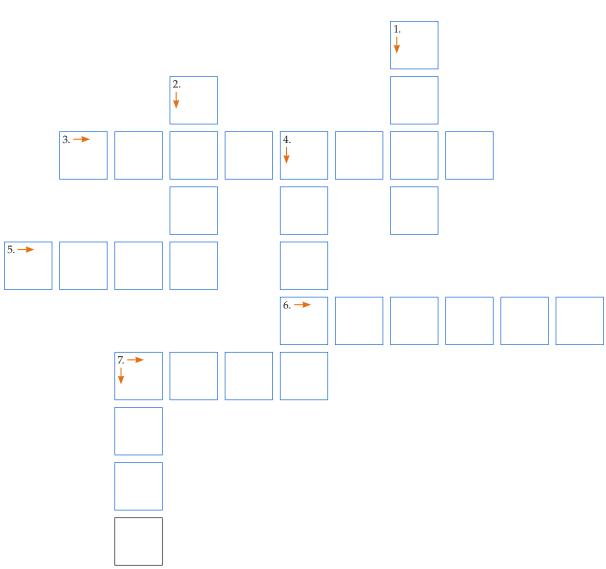








Instructions: Have students identify each picture and write the correct blend ending in the blank.



Across

- 3. What you wear on your body.
- 5. Not a want, but a _____.
- 6. People go here to learn.
- 7. Something you ride.

Down

- 1. Not a need, but a _____.
- 2. Eating this gives you energy.
- 4. A place where someone lives.
- 7. Something you read.

Instructions: Have students use the clues and the words in the box to fill in the puzzle.